Rev	Description	Ву	Date
Α	Released for production	AG	19-Oct-21

DIMENSIONS

Ø3.50 (x4)

ELECTRICAL SPECIFICATIONS @ 25°C

L: 5μH±10% @ 100kHz, 1Vrms

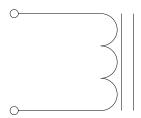
ΔL≤10% @ 90Adc

DCR: 2.5mΩ Max

2kVac, 1mA Max, 5s (wdg to bracket) Hipot:

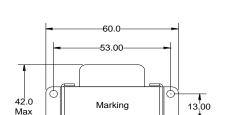
RoHS Compliant:

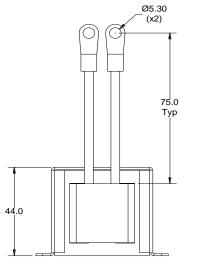
SCHEMATIC

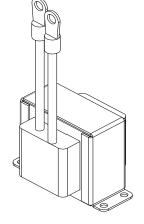


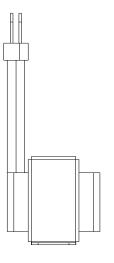
MARKING

MPS P1642B-5R0_Rev# Date Code









MPS INDUSTRIES, INC. www.mpsind.com

Tel: (310) 325-1043 Fax: (310) 325-1044

Dimensions: mm

Notice of Proprietary Property

These drawings and specifications are the property of MPS and shall not be, reproduced, copied or used as the basis of manufacture of sale of apparatus without express written authorization

Dimensions DRAWN BY: Unless otherwise specified .X ± .5mm

.XX ± .25mm

CHECKED BY:

19-Oct-21 19-Oct-21

AG

ΑY

Description Part Number

SIZE

Α

Resonant Inductor

P1642B-5R0 WEIGHT: XX gms

REV Α SHEET: 1 OF 1